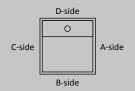


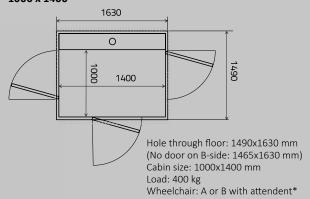
# Aritco 9000

Platform Lift

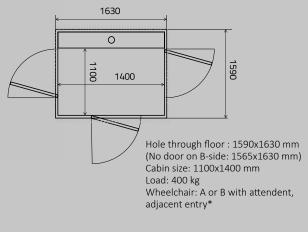




## 1000 x 1400



#### 1100 x 1400



Wheelchair Type A and B according to EN 12183/EN 12184.

\* National guidelines may apply.

## **Dimensions**

**Cabin width......** 1000-1100 mm **Cabin length .....** 1400 mm **Travel height .....** 2150<sup>1)</sup>-13000 mm

Hole through floor width......1465-1590 mm Hole through floor length................1630 mm Top height (min) .........................2400 mm Landingdoors:

**Height of door opening**.... 1800<sup>2)</sup>, 1900<sup>2)</sup>, 2000 mm **Width of door opening** .......900 mm

2) Height of door opening for cabin door is always 2000 mm.

# **Specifications**

**Drive system:** Patented screw/nut system

1) For opposite entry, 2300 mm when doors on same side.

Rated speed: max 0.15 m/s

**Cabin control:** Automatic "one-touch" **Landing control:** One-touch call

Technical compliance:

European Machinery Directive 2006/42/EC

Rated load: 400 kg / 5 persons Number of stops: max 6

Pit: 75 mm (no pit is required when there is a ramp)

**Environment:** Indoors

Power supply: 3-phase 400V 50Hz/5.2A/16A slow

Emergency lowering: Battery- powered

Control voltage: 24 V

Motor: 3 kW

For more information, please, refer to our product catalogue or

visit our website.

Due to the continuous product development at the company, the

information may change without prior notice.



ARITCO (THAILAND) Co., Ltd.

130/3 Thientalay 24, Bangkhunthien-Chaytalay, Takham, Bangkhunthien, Bangkok 10150, Thailand

Tel: 02-408-0200, Fax: 02-683-8877, Mobile: 088-333-5050, 088-333-9090 www.aritcothailand.com, facebook.com/Aritcothailand